

CANOEM programming

New CANOEM programming using the DirectLinkDT app



Normal programming

- Connect the alarm to the computer.

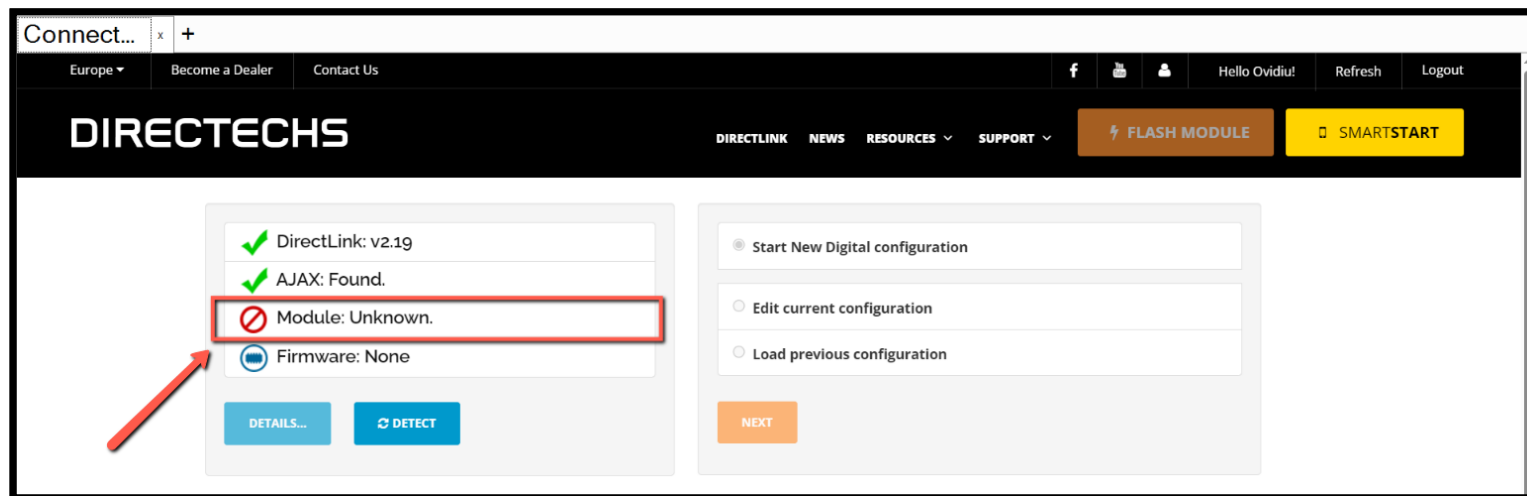
- Launch the DirectLinkDT app:



- If the alarm module is detected, proceed with setting up the alarm following the steps in the application.

New modules programming

- If the alarm module is NOT detected,...:



Follow the steps below:

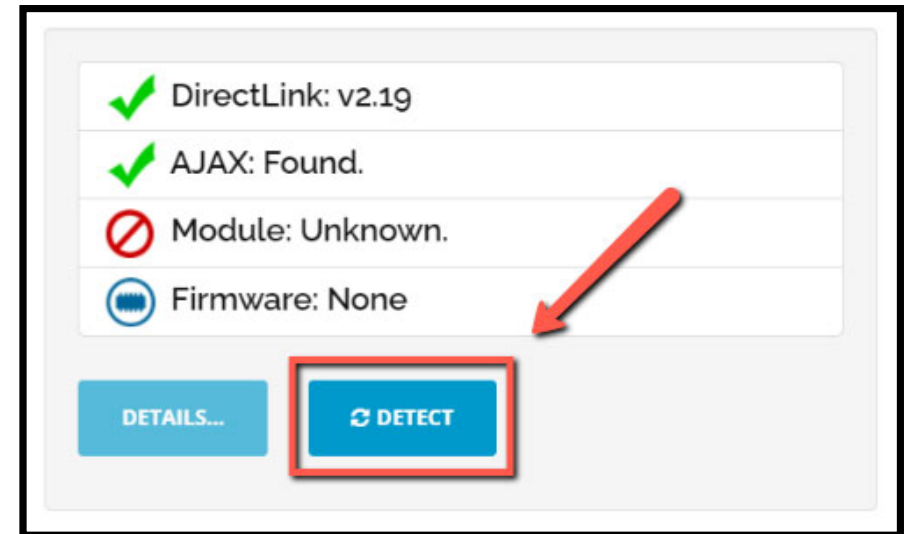
New modules programming

Disconnect the alarm module:



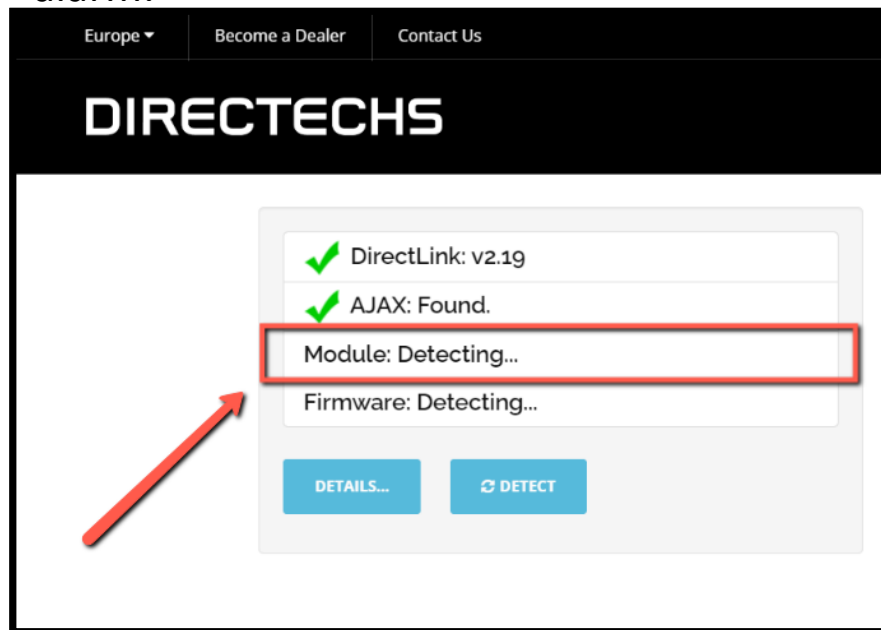
New modules programming

Click DETECT:



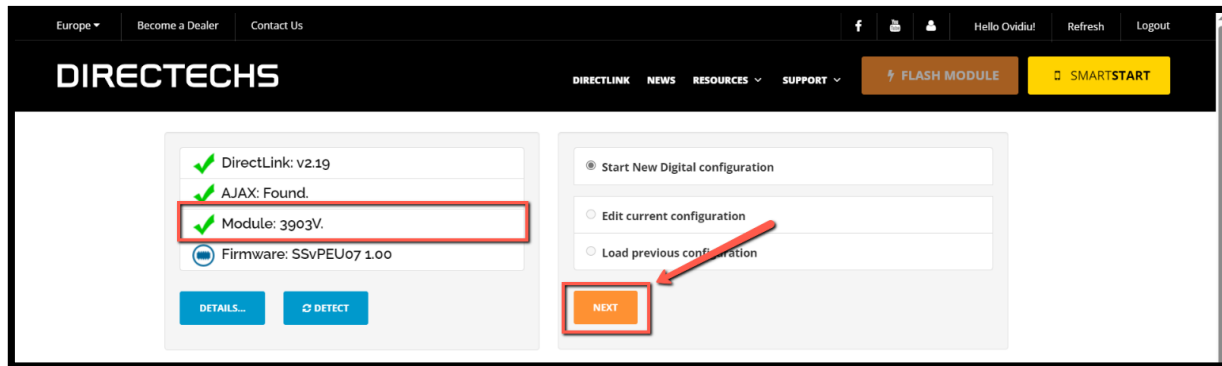
New modules programming

When '**Module: Detecting**' is displayed, connect the alarm:



New modules programming

Now that the alarm is detected, disconnect the alarm and click the NEXT button.









New modules programming

Select the desired car and software, then press the FLASH MODULE button:













Please select the year of the vehicle:

2024	2023	2022	2021	2020	2019	2018	2017
2016	2015	2014	2013	2012	2011	2010	2009
2008	2007	2006	2005				


Please select the model of the vehicle:








 Duster (Smart Key) EU	 Duster EU	 Jogger (Smart Key) EU
 Jogger EU	 Jogger Hybrid (Smart Key) EU	 Logan (Smart Key) EU

Please select the make of the vehicle:


 Alfa Romeo	 Audi	 Bentley	 BMW	 Citroen	 Dacia
 Fiat	 Ford	 Honda	 Hyundai	 Jeep	 Kia

Select a firmware:

▶ 703.SSVDAC02 1.00  Recommended

						
---	---	--	---	---	---	---

Document	Description
Directwire Sheet	Wiring of vehicle
Installation Manual	Installation Guide for SSxDAC02



New modules programming

When 'Detecting module' is displayed, connect the alarm:

Module

Vehicle

Firmware

Flash

SELECTED OPTIONS:

3903V

2023

Dacia

Duster (Smart Key) EU

703.SSVDAC02 1.00

Flash Details:

⚡ Detecting module...

Flash the Interface Module firmware.

Detect module.

Document	Description
Directwire Sheet	Wiring of vehicle
Installation Manual	Installation Guide for SSxDAC02



New modules programming

Success programming.


Module


Vehicle


Firmware


Flash


SELECTED OPTIONS:

 3903V

 2023

 Dacia

 Duster (Smart Key) EU

 703.SSVDAC02 1.00

Flash Details:

✓ Successfully detected module.

✓ Successfully flashed the Interface Module firmware.

✓ Success! It is now safe to unplug the module and install it in the vehicle.

Document	Description
Directwire Sheet	Wiring of vehicle
Installation Manual	Installation Guide for SSxDAC02